



Glass Passivated Bridge Rectifiers

FEATURES

- Glass passivated junction
- Integrally molded heatsink provide very low thermal resistance for maximum heat dissipation
- Typical I_R less than 0.2µA
- High surge current capability
- UL Recognized File # E-326243
- Compliant to RoHS Directive 2011/65/EU and in accordance to WEEE 2002/96/EC









GRPC

GBPC-W

GBPC-N

ROHS

MECHANICAL DATA

Case: GBPC

GBPC-W: Wire structure

GBPC-M: Terminal cathode parallel to anode

Molding compound, UL flammability classification rating 94V-0 **Terminal:** Matte tin plated leads, solderable per JESD22-B102

Meet JESD 201 class 1A whisker test **Polarity:** Polarity as marked on the body **Mounting torque:** 20 in-lbs maximum **Weight:** 16.95 g (approximately)

MAXIMUM RATINGS AND ELECTRICAL CHARACTERISTICS (T _A =25°C unless otherwise noted)									
PARAMETER	SYMBOL	005	01	02	04	06	08	10	UNIT
Maximum repetitive peak reverse voltage	V_{RRM}	50	100	200	400	600	800	1000	V
Maximum RMS voltage	V_{RMS}	35	70	140	280	420	560	700	V
Maximum DC blocking voltage	V_{DC}	50	100	200	400	600	800	1000	V
Maximum average forward rectified current GBPC15 GBPC25 GBPC35 Peak forward surge current,8.3 ms single half sine-wave superimposed GBPC25	I _{F(AV)}	K)()	15 25 35 300 300				A
on rated load (JEDEC method) GBPC35	1 611				400				
Maximum instantaneous GBPC15 7.5A GBPC25 12.5A element at specified current GBPC35 17.5A (Note 1)	V _F				1.1				V
Maximum reverse current @ Rated VR @ T _J =25°C	I _R				5				μΑ
Typical thermal resistance	$R_{ heta JC}$				1.5				°C/W
Operating junction temperature range	TJ	- 55 to +150					°C		
Storage temperature range	T _{STG}	- 55 to +150					°C		

Note 1: Pulse test with PW=300µs, 1% duty cycle



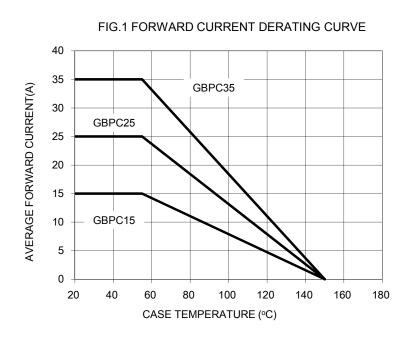
ORDERING INFORMATION					
PART NO.	PACKING CODE	PACKAGE	PACKING		
GBPC*5xx (Note 1)	ТО	GBPC	Tray		

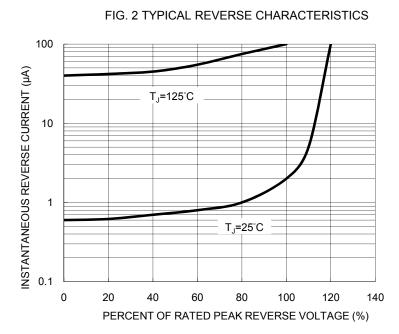
Note 1: "*" defines current from 15A (GBPC15xx) to 35A (GBPC35xx), "xx" defines voltage from 50V (GBPC*5005) to 1000V (GBPC*510)

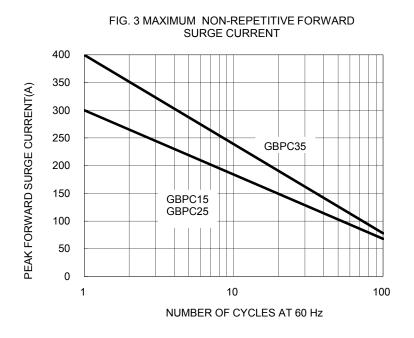
EXAMPLE					
PREFERRED P/N	PART NO.	PACKING CODE	DESCRIPTION		
GBPC1510 T0	GBPC1510	T0			

RATINGS AND CHARACTERISTICS CURVES

(T_A=25°C unless otherwise noted)







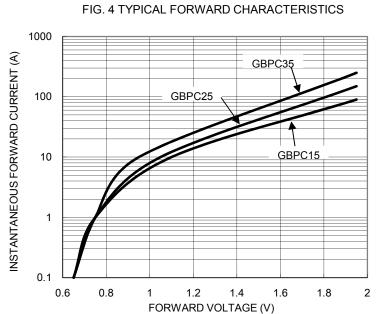
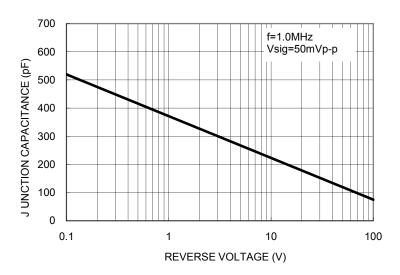
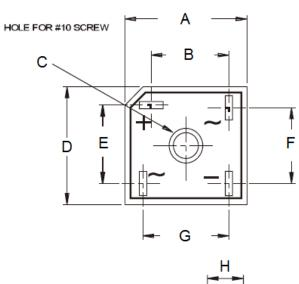


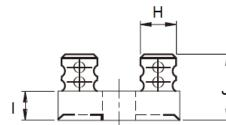


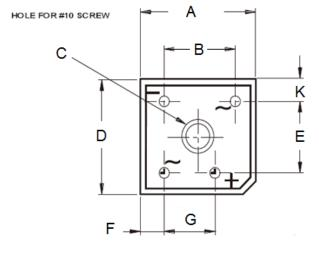
FIG. 5 TYPICAL JUNCTION CAPACITANCE

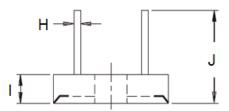


PACKAGE OUTLINE DIMENSIONS



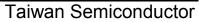






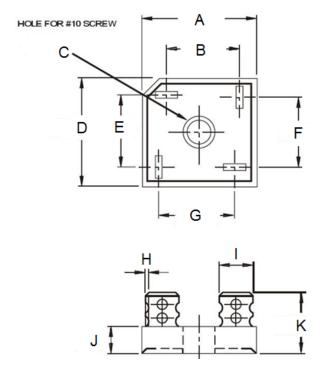
GBPC					
DIM.	Unit	(mm)	Unit (inch)		
	Min	Max	Min	Max	
Α	28.50	29.00	1.122	1.142	
В	15.50	17.60	0.610	0.693	
С	5.08	5.59	0.200	0.220	
D	28.50	29.00	1.122	1.142	
Е	15.50	17.60	0.610	0.693	
F	13.30	15.30	0.524	0.602	
G	17.10	19.10	0.673	0.752	
Н	6.35 (TYP)		0.25	(TYP)	
I	10.97	11.23	0.432	0.442	
J	21.50	24.50	0.846	0.965	

GBPC-W					
DIM.	Unit	(mm)	Unit (inch)		
	Min	Max	Min	Max	
Α	28.50	29.00	1.122	1.142	
В	17.10	19.10	0.673	0.752	
С	5.08	5.59	0.200	0.220	
D	28.50	29.00	1.122	1.142	
Е	17.10	19.10	0.673	0.752	
F	4.40	6.20	0.173	0.244	
G	10.40	12.40	0.409	0.488	
Н	0.97	1.07	0.038	0.042	
I	10.97	11.23	0.432	0.442	
J	30.50	-	1.201	-	
K	4.40	6.20	0.173	0.244	





PACKAGE OUTLINE DIMENSIONS



GBPC-M					
DIM.	Unit	(mm)	Unit (inch)		
DIIVI.	Min	Max	Min	Max	
Α	28.50	29.00	1.122	1.142	
В	15.50	17.60	0.610	0.693	
С	5.08	5.59	0.200	0.220	
D	28.50	29.00	1.122	1.142	
Е	15.50	17.60	0.610	0.693	
F	15.50	17.60	0.610	0.693	
G	15.50	17.60	0.610	0.693	
Н	0.76	0.86	0.030	0.034	
I	6.6 (TYP)		0.26 (TYP)		
J	10.97	11.23	0.432	0.442	
K	21.26	24.57	0.837	0.967	

MARKING DIAGRAM



P/N = Specific Device Code

YWW = Date Code F = Factory Code





Notice

Specifications of the products displayed herein are subject to change without notice. TSC or anyone on its behalf, assumes no responsibility or liability for any errors or inaccuracies.

Information contained herein is intended to provide a product description only. No license, express or implied,to any intellectual property rights is granted by this document. Except as provided in TSC's terms and conditions of sale for such products, TSC assumes no liability whatsoever, and disclaims any express or implied warranty, relating to sale and/or use of TSC products including liability or warranties relating to fitness for a particular purpose, merchantability, or infringement of any patent, copyright, or other intellectual property right.

The products shown herein are not designed for use in medical, life-saving, or life-sustaining applications. Customers using or seling these products for use in such applications do so at their own risk and agree to fully indemnify TSC for any damages resulting from such improper use or sale.

Document Number: DS_D1410091 Version: K14

Mouser Electronics

Authorized Distributor

Click to View Pricing, Inventory, Delivery & Lifecycle Information:

Taiwan Semiconductor:

GBPC2504 GBPC2501 GBPC2502 GBPC2506 GBPC2508 GBPC2501W GBPC2502W GBPC2504W

GBPC2506W GBPC2508W GBPC2510W GBPC3501 GBPC3502 GBPC3504 GBPC3506 GBPC3508 GBPC3510

GBPC3501W GBPC3502W GBPC3504W GBPC3506W GBPC3508W GBPC3510W GBPC15005 GBPC15005M

GBPC15005W GBPC1501 GBPC1501M GBPC1501W GBPC1502 GBPC1502M GBPC1502W GBPC1504

GBPC1504W GBPC1504W GBPC1506 GBPC1506M GBPC1506W GBPC1508W GBPC1508W GBPC1504W

GBPC1504W GBPC1510W GBPC1506W GBPC25005 GBPC25005M GBPC25005W GBPC2501M GBPC2502M

GBPC2504M GBPC2506M GBPC2508M GBPC25005 GBPC25005M GBPC35005W GBPC35005W GBPC3501M

GBPC3502M GBPC3504M GBPC3506M GBPC3506M GBPC3508M GBPC35005M GBPC25005M TOG GBPC1502

TOG GBPC15005W TOG GBPC1501 TO GBPC1504M TO GBPC2508M TOG GBPC1506W TOG GBPC1501M TOG

GBPC35005 TO GBPC35005 TOG GBPC2501M TOG GBPC2501 TO GBPC35005 TOG GBPC35005 TO

GBPC35005 TO GBPC35006 TOG GBPC3501M TOG GBPC3508 TO GBPC35005 TOG GBPC35005 TO

GBPC35005 TO GBPC35006 TOG GBPC3501M TOG GBPC3508 TO GBPC35005 TOG GBPC35005 TO

GBPC35005 TO GBPC35006 TOG GBPC3501M TOG GBPC3508 TO GBPC35005 TOG GBPC35005 TO

GBPC35005 TO GBPC35006 TOG GBPC3501M TOG GBPC35006M TOG GBPC35005 TO

GBPC35005 TO GBPC35006 TOG GBPC3501M TOG GBPC35006M TOG GBPC35005 TO

GBPC35005 TO GBPC35006 TOG GBPC3501M TOG GBPC35006M TOG GBPC35005 TO

GBPC35005 TO GBPC35006 TOG GBPC3501M TOG GBPC35005M TOG GBPC35005 TO

GBPC35005 TO GBPC35006 TOG GBPC3501M TOG GBPC35005M TOG GBPC35005 TO

GBPC35005 TO GBPC35006 TOG GBPC3501M TOG GBPC35005M TOG GBPC35005 TO

GBPC35005 TO GBPC35006 TOG GBPC3501M TOG GBPC35005M TOG GBPC35005M TOG GBPC2501 TOG

GBPC35005 TO GBPC35004M TOG GBPC3501M TOG GBPC35005M TOG GBPC35005M TOG GBPC2501 TOG

GBPC35008 TOG GBPC35004M TOG GBPC3501W TO GBPC2502 TOG GBPC35005M TOG GBPC2510 TOG