
# MODEL 78 1-1/4" Rectangular Multiturn Cermet Trimming Potentiometer



# ELECTRICAL

Standard Resistance Range, Ohms	10 to 2Meg				
Standard Resistance Tolerance	±10% (<100 0hms = ±20%)				
put Voltage, Maximum 300 Vdc or rms not to exceed powe					
Slider Current, Maximum	, Maximum 100mA or within rated power, whichever is I				
Power Rating, Watts	1.0 at 70°C derating to 0 at 125°C				
End Resistance, Maximum	2 Ohms				
Actual Electrical Travel, Turns, Nominal	22				
Dielectric Strength	500 Vrms				
Insulation Resistance, Minimum	1,000 Megohms				
Resolution	Essentially infinite				
Contact Resistance Variation, Maximum	1% or 1 Ohm, whichever is greater				

# ENVIRONMENTAL

Seal	85°C Fluorinert® (No Leaks)
Temperature Coefficient, Maximum	±100ppm/°C
Operating Temperature Range	-55°C to +125°C
Thermal Shock	5 cycles, -55°C to +125°C (1% ΔRT, 1% ΔVR)
Moisture Resistance	Ten 24 hour cycles (1% $\Delta$ RT, IR 1,000 Megohms Min.)
Shock, 6ms Sawtooth	100G's (1% ΔRT, 1% ΔVR)
Vibration	20G's, 10 to 2,000 Hz (1% ΔRT, 1% ΔVR)
High Temperature Exposure	250 hours at 125°C (2% ΔRT, 2% ΔVR)
Rotational Life	200 cycles (3% ΔRT)
Load Life at 1.0 Watts	1,000 hours at 70°C (2% ΔRT)
Resistance to Solder Heat	260°C for 10 sec. (1% ΔRT)

### MECHANICAL

Mechanical Stops	Clutch Action, both ends
Torque, Starting Maximum	5ozin. (0.035 N-m)
Weight, Nominal	.09 oz. (2.6 grams)

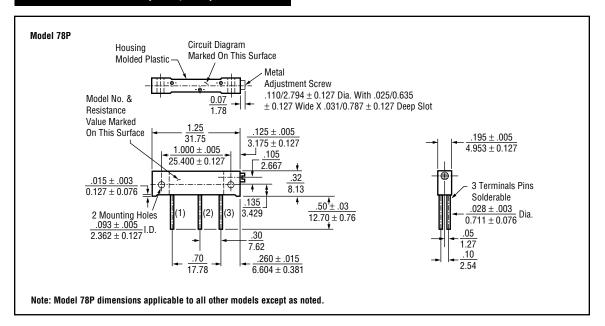
Fluorinert® is a registered trademark of 3M Company. Specifications subject to change without notice.

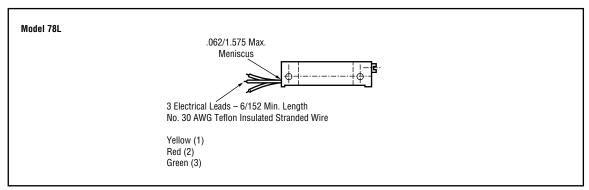


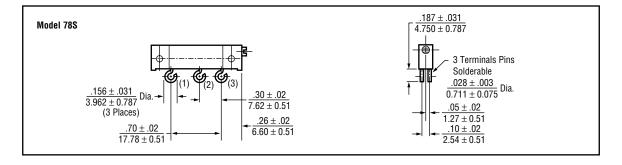
**Bi** technologies

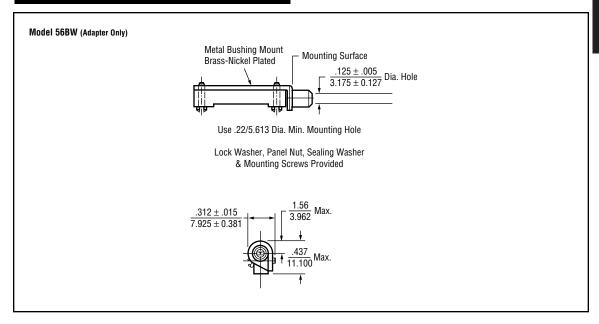
1-61

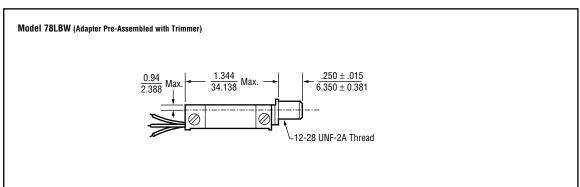
Model 78

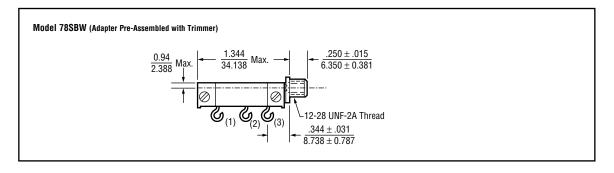












# STANDARD RESISTANCE VALUES, OHMS

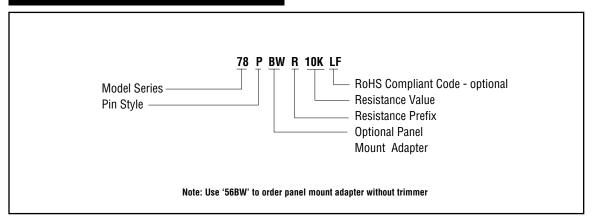
10	200	5K	50K	500K	
20	500	10K	100K	1Meg	
50	1K	20K	200K	2Meg	
100	2K	25K	250K		

# PACKAGING

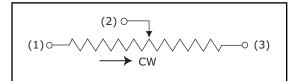
Standard: Boxes

Capacity = 25 Units

# ORDERING INFORMATION



### CIRCUIT DIAGRAM



### NOTES

Metric equivalents, based on 1 inch = 25.4mm are rounded to the same number of significant figures as in the original English units and are provided for general information only.

Tolerances unless otherwise specified:  $\begin{array}{c} \text{Linear} = \pm .01 \text{ inches (.25mm)} \\ \text{Angular} = \pm 2 \text{ degrees} \end{array}$ 

